
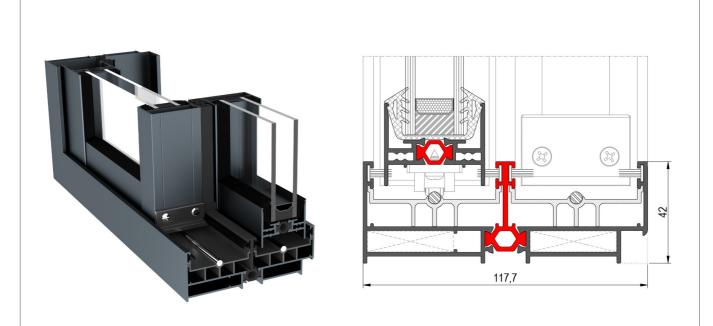


Alüminyum Mimari Sistemler Aluminium Architectural Systems

MİMARİ KATALOG ARCHITECTURAL CATALOGUE

Alüminyum Kapı Pencere ve Giydirme Cephe Sistemleri Aluminium Door Window and Facade Systems





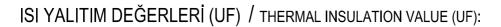
TEKNÍK ÖZELLÍKLER / TECHNICAL PROPERTIES


KASA DERINLIĞİ / FRAME DEPTH	min. 117,67 mm - max. 234,8 mm	
KANAT DERINLİĞİ / VENT DEPTH	min. 41,5 mm - max. 103,63 mm	
PROFIL ET KALINLIĞI / PROFILE WALL THICKNESS	1,6 / 1,8 / 2 mm	
CAM KALINLIĞI / GLASS THICKNESS	24 / 32 mm	
ISI BARİYERLERİ / THERMAL INSULATION BARS	14,8 / 17 mm	

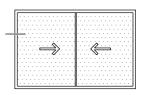
KULLANIM SEÇENEKLERİ / APPLICATION ALTERNATIVES	KAPI DOOR	PENCERE WINDOW
BASIT SÜRME / SLIDING	•	•
90° KANAT BİRLEŞİMİ / 90°VENT COMBINATION	•	•
CAM ÇITASIZ KANAT / VENT WITHOUT GLAZING BEAD	•	•
MONO RAYLI KASA / MONO RAILED FRAME	•	•
3 RAYLI KASA / THREE RAILED FRAME	•	•
SINEKLIK / INSECT SCREEN	•	•

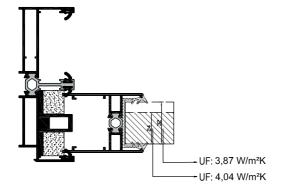
PERFORMANS DEĞERLERİ / PERFORMANCE VALUES



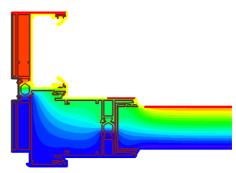


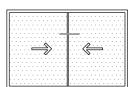


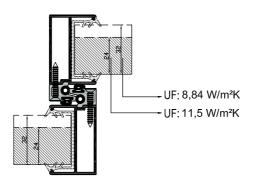




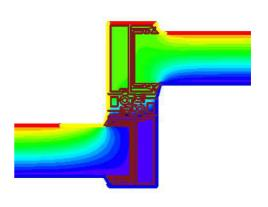
CAM KALINLIKLARI (GLASS THICKNESS): min.24mm - max.32mm

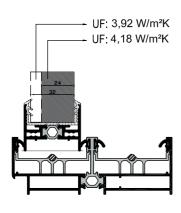


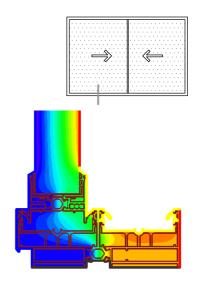




CAM KALINLIKLARI (GLASS THICKNESS) : min.24mm - max.32mm

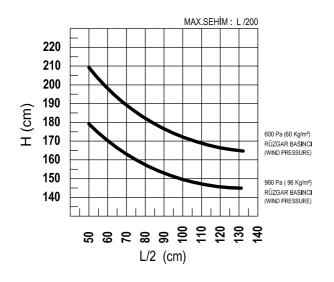


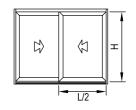




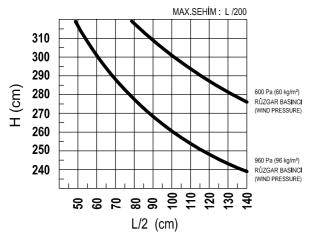
RMS45

RÜZGAR YÜKÜNE GÖRE KULLANIM LİMİTLERİ GRAFİĞİ USAGE DIAGRAM FOR THE WIND LOAD





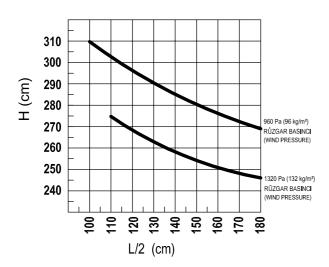
RMS45 V 04 Jx: 6,646 cm⁴ RMS45 V 04 Jx: 6,646 cm⁴ TOPLAM Jx: 13,292 cm⁴





RMS45 V 04

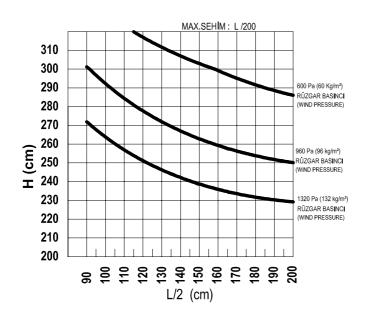
RMS45 V 04 Jx: 6,646 cm⁴ RMS45 V 05 Jx: 52,496 cm⁴ TOPLAM Jx: 59,142 cm⁴

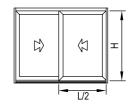


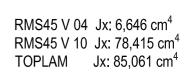


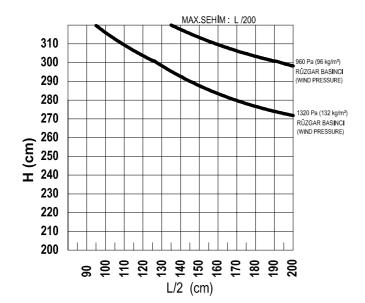
RMS45 V 05 Jx: 52,496 cm⁴ RMS45 V 05 Jx: 52,496 cm⁴ TOPLAM Jx: 104,992 cm⁴

RÜZGAR YÜKÜNE GÖRE KULLANIM LİMİTLERİ GRAFİĞİ USAGE DIAGRAM FOR THE WIND LOAD











RMS45 V 10

RMS45 V 10 Jx: 78,415 cm⁴ RMS45 V 10 Jx: 78,415 cm⁴ TOPLAM Jx: 156,83 cm⁴

SISTEM TIPOLOJISI SYSTEM TIPOLOGY

